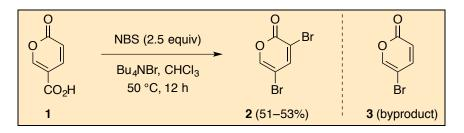


# Preparation of 3,5-Dibromo-2-pyrone from Coumalic Acid

Hyun-Kyu Cho and Cheon-Gyu Cho1\*

Department of Chemistry, Hanyang University, 222 Wangsimni-ro, Seongdong-gu, Seoul 133-791, Korea

Checked by Arata Nishii and Keisuke Suzuki



## Procedure

3,5-Dibromo-2-pyrone (2). A 200-mL two-necked round-bottomed flask, equipped with a 4.5-cm Teflon-coated magnetic stir bar and a reflux condenser, is sequentially charged with N-bromosuccinimide (15.8 g, 88.9 mmol, 2.5 equiv) (Note 1), tetrabutylammonium bromide (571 mg, 1.77 mmol, 0.05 equiv) (Note 2), and chloroform (50 mL) (Note 3). Coumalic acid (1) (5.00 g, 35.7 mmol) (Notes 4 and 5) is added to the stirring solution, which is heated by using an oil bath at 50 °C for 12 h (Note 6). After cooling to rt, hexane (100 mL) is added. The resultant two-phase mixture becomes one-phase after vigorous stirring. To remove the succinimide byproduct, the resulting mixture is filtered through a short plug of silica gel (50 g) eluting with 1400 mL of 1:1 dichloromethane-hexane, until TLC analysis shows that the product 2 is no longer detected in the eluent (Note 7). The filtrate is concentrated with a rotary evaporator (30 °C, 100 mmHg) (Note 8), and the resulting crude oil is purified by flash silica-gel column chromatography, eluting with hexane-dichloromethane (3:2) (Note 9). The combined eluents are concentrated with a rotary evaporator (30 °C, 100 mmHg) and further

*Org. Synth.* **2015**, *92*, 148-155 DOI: 10.15227/orgsyn.092.0148

148

Published on the Web 5/29/2015 © 2015 Organic Syntheses, Inc.

rganic ntheses

evaporated with an oil vacuum pump at room temperature to afford 3,5dibromo-2-pyrone (**2**, 4.66–4.73 g, 51–53%) as a pale yellow solid (Note 10).

## Notes

- 1. *N*-Bromosuccinimide (99%) was purchased from Sigma-Aldrich Co. (checkers), Alfa Aesar (submitters) and used as received.
- 2. Tetrabutylammonium bromide (≥98%) was purchased from Kanto Chemical Co., Inc. (checkers), Daejung Chemicals (submitters) and used as received.
- 3. The checkers: Chloroform (99%) was purchased from Nacalai Tesque, Inc., hexane (≥95%) from Kanto Chemical Co., Inc., dichloromethane (≥ 99%) from ASAHI GLASS Co., Ltd. The submitters: Chloroform (99.8%) and hexane (CP) were purchased from Samchun Chemical, dichloromethane (EP) from Duksan Company.
- 4. The checkers and the submitters: Coumalic acid (>97.0%) was purchased from Tokyo Chemical Industry Co., Ltd. The checkers used coumalic acid as received. The submitters purified coumalic acid by the method of Wiley and Smith.<sup>2</sup> Coumalic acid **1** (25 g) was dissolved in methanol (200 mL) with heating. After dissolution, the solution was cooled in an ice bath. The precipitated solids were collected on a Büchner funnel with filter paper (No 20. 5  $\mu$ m) and washed with 25 mL of cold methanol, which afforded pure coumalic acid (18 g).
- 5. After adding coumalic acid, the color of the resulting suspension is yellow (Fig. 1).



**Figure 1.** After 15 minutes

Figure 2. After 12 hours

Org. Synth. 2015, 92, 148-155

149



- 6. After the reaction temperature increases to 50 °C, the color of the suspension turns to a reddish-orange (Fig. 2). The submitters report the observation of carbon dioxide evolution.
- 7. TLC analysis was performed with silica-gel plates (1.5 cm x 4 cm, glassbacked, Merck in Darmstadt, Germany), using hexane:ethyl acetate (5:1) as the eluent;  $R_f = 0.40$ . Plates were visualized by UV and a potassium permanganate stain solution.
- 8. Bromine is generated and evaporated during the concentration.
- 9. For silica-gel column chromatography, the checkers employed 0.063-0.210 mm particle size silica gel (Kanto Chemical Co., Inc., Japan), while the submitters employed 230-400 mesh, 0.040-0.063 mm particle size silica gel (Merck in Darmstadt, Germany). The crude residue was dissolved in 2:3 dichloromethane-hexane (10 mL), and the solution was charged onto a column (diameter = 6 cm) of silica gel (101 g). The column was eluted with ca. 300 mL of dichloromethane-hexane (2:3). At this point, fraction collection (100 mL fractions) was begun, and elution was continued with 2.3 L of dichloromethane-hexane (2:3). 3,5-Dibromo-2-pyrone (2) was obtained in fractions 4-21 (compound 2:  $R_f = 0.40$ , hexane:ethyl acetate = 5:1). Fractions were combined and evaporated (30 °C, 100 mmHg). The fraction collection needed to be carefully performed, particularly with respect to the later fractions; a byproduct, 5-bromo-2-pyrone (3), runs slower on silica-gel chromatography ( $R_f = 0.30$ , hexane:ethyl acetate = 5:1), and it may contaminate the later fractions.
- 10. 3,5-Dibromo-2-pyrone has the following physical and spectroscopic properties: mp 63.0–64.7 °C; <sup>1</sup>H NMR (600 MHz, CDCl<sub>3</sub>)  $\delta$ : 7.59 (d, *J* = 2.4 Hz, 1 H), 7.74 (d, *J* = 2.4 Hz, 1 H); <sup>13</sup>C NMR (150 MHz, CDCl<sub>3</sub>)  $\delta$ : 99.9, 113.5, 146.6, 149.5, 156.4; IR (ATR): 3120, 3079, 1718, 1602, 1516, 1362, 1311, 1204, 1064, 973, 852 cm<sup>-1</sup>; R<sub>f</sub> = 0.40 (hexane:ethyl acetate = 5:1); Anal. Calcd. for C<sub>5</sub>H<sub>2</sub>Br<sub>2</sub>O<sub>2</sub>: C, 23.66; H, 0.79. Found C, 23.88; H, 0.73. The product (**2**) gradually turns to yellow when stored at rt, although the <sup>1</sup>H NMR spectrum shows no decomposition peaks. No color change is observed when the product (**2**) is stored in a refrigerator for weeks.

Org. Synth. 2015, 92, 148-155

150

### **Working with Hazardous Chemicals**

The procedures in Organic Syntheses are intended for use only by persons with proper training in experimental organic chemistry. All hazardous materials should be handled using the standard procedures for work with chemicals described in references such as "Prudent Practices in the Laboratory" (The National Academies Press, Washington, D.C., 2011; the full text free of charge can be accessed http://www.nap.edu/catalog.php?record\_id=12654). All chemical waste should be disposed of in accordance with local regulations. For general guidelines for the management of chemical waste, see Chapter 8 of Prudent Practices.

In some articles in *Organic Syntheses*, chemical-specific hazards are highlighted in red "Caution Notes" within a procedure. It is important to recognize that the absence of a caution note does not imply that no significant hazards are associated with the chemicals involved in that procedure. Prior to performing a reaction, a thorough risk assessment should be carried out that includes a review of the potential hazards associated with each chemical and experimental operation on the scale that is planned for the procedure. Guidelines for carrying out a risk assessment and for analyzing the hazards associated with chemicals can be found in Chapter 4 of Prudent Practices.

The procedures described in *Organic Syntheses* are provided as published and are conducted at one's own risk. *Organic Syntheses, Inc.,* its Editors, and its Board of Directors do not warrant or guarantee the safety of individuals using these procedures and hereby disclaim any liability for any injuries or damages claimed to have resulted from or related in any way to the procedures herein.

### Discussion

The synthesis of 3,5-dibromo-2-pyrone was first reported by Pirkle and coworkers in 1969.<sup>3</sup> It was prepared from 2-pyrone (prepared from coumalic acid via thermal decarboxylation) by following either a three-step sequence that involved two successive brominations and HBr elimination or a four-step sequence that involved a bromination, HBr elimination, and photochemical bromination, followed by another HBr elimination. This

Org. Synth. 2015, 92, 148-155

151



complex and even cumbersome process would the best alternative yet as there is no other method available in the literature. In this reaction, coumalic acid underwent an electrophilic aromatic bromination at C3 and bromo-decarboxylation at C5. 3,5-Dibromo-2-pyrone is a potent neutral diene that can react with both electron-poor and –rich dienophiles via either normal- or inverse-demand Diels-Alder cycloaddition reactions in good to excellent chemical yield and diastereoselectivity.<sup>4</sup>

#### Table 1. Diels-Alder Reactions

entry	dienophile	conditions	endo-adduct	yield (endo:exo)
1	OCH3	toluene 100 °C, 5 h	Br Br O O O O O O O CH <sub>3</sub>	84% (94:6)
2	Me	toluene 100 °C, 5 h	Br Br O O Me	84% (94:6)
3	≪CN	toluene 100 °C, 12 h	Br Br O CN	90% (76:24)
4	O Me OCH <sub>3</sub>	CH₂Cl₂, 100 ºC, 24 h	Br Br O O CH <sub>3</sub> OCH <sub>3</sub>	84% (86:14)
5	OBn	toluene 100 °C, 3 d	Br O O O Br OBn	69% (100:0)
6	OTMS	toluene 100 °C, 2 d	Br Br OTMS	73% (99:1)

Also disclosed was that either of the two C-Br groups of 3,5-dibromo-2pyrone could be selectively mono-functionalized into the corresponding 3substituted-5-bromo-2-pyrones **6** or 5-substituted-3-bromo-2-pyrones **7**.<sup>5</sup>

Org. Synth. 2015, 92, 148-155

152

Table 2. Regioselective Coupling Reactions

O Br	Br + nucleophile	litions O Br	6 R O	O Br R 7
entry	nucleophile	conditions	6 (yield)	7 (yield)
1	Bu <sub>3</sub> Sn	condition <b>A</b> condition <b>B</b>	94% trace	trace 75%
2	Bu <sub>3</sub> Sn	condition <b>A</b> condition <b>B</b>	80% trace	trace 79%
3	Bu <sub>3</sub> Sn CO <sub>2</sub> Me	condition <b>A</b> condition <b>B</b>	79% trace	trace 75%
4	Bu <sub>3</sub> Sn OMe	condition <b>A</b> condition <b>B</b>	61% trace	trace 55%
5	Bu <sub>3</sub> Sn	condition <b>A</b> condition <b>B</b>	61% trace	trace 60%
6	Bu <sub>3</sub> Sn	condition <b>A</b> condition <b>B</b>	72% trace	trace 68%
7	──TMS	condition C	83%	trace
8	H <sub>2</sub> N	condition <b>D</b>	61%	trace

**A**: Pd(PPh<sub>3</sub>)<sub>4</sub>, Cul (0.1 eq), PhMe, 100 °C. **B**: Pd(PPh<sub>3</sub>)<sub>4</sub>, Cul (1.0 eq), DMF, 50 °C.

C: Pd(PPh\_3)\_2Cl\_2, Cul (0.05 eq), dioxane, rt, D: Pd(OAc)\_2, xantphos, Cs\_2CO\_3, PhMe, 110 °C

Our group has been utilizing the potent diene reactivity of both parent 3,5-dibromo-2-pyrone and the aforementioned 2-pyrone derivatives toward the synthesis of various alkaloid natural products.<sup>6</sup>

Org. Synth. 2015, 92, 148-155

153



## References

- 1. Department of Chemistry, Hanyang University, 222 Wangsimni-ro, Seongdong-gu, Seoul 133-791, Korea. E-mail: ccho@hanyang.ac.kr
- Wiley, R.; Smith, N. Organic Syntheses; Wiley & Sons: New York, 1963; Collect. Vol. No. IV, pp 201
- 3. Pirkle, W. H.; Dines, M. J. Org. Chem. 1969, 34, 2239-2244.
- (a) Cho, C.-G.; Kim, Y.-W.; Kim, Y.-K. *Tetrahedron Lett.* 2001, 42, 8193–8195.
  (b) Cho, C.-G.; Park, J.-S.; Jung, I.-H.; Lee, H.-W. *Tetrahedron Lett.* 2001, 42, 1065–1067.
  (c) Cho, C.-G.; Kim, Y.-W.; Lim, Y.-K.; Park, J.-S.; Lee, H.-W.; Koo, S.-M. J. Org. Chem. 2002, 67, 290–293.
- (a) Lee, J.-H.; Park, J.-S.; Cho, C.-G. Org Lett. 2002, 4, 1171–1173. (b) Lee, J.-H.; Cho, C.-G. Tetrahedron Lett. 2003, 44, 65–67. (c) Kim, W.-S.; Kim, H.-J.; Cho, C.-G. J. Am. Chem. Soc. 2003, 125, 14288–14289. (d) Ryu, K.-M.; Arun, K. G.; Han, J.-W.; Oh, C.-H.; Cho, C.-G. Synlett 2004, 12, 2197– 2199.
- (a) Tam. N. T.; Cho, C.-G. Org. Lett. 2007, 9, 3391–3392, (b) Shin, I.-J.; Choi, E.-S.; Cho, C.-G. Angew. Chem. Int. Ed. 2007, 46, 2303–2305. (c) Chang, J. H.; Kang, H.-U.; Jung, I.-H.; Cho, C.-G. Org. Lett. 2010, 12, 2016–2018. (d) Jung, Y.-G.; Kang, H.-U.; Cho, H.-K.; Cho, C.-G. Org. Lett. 2011, 13, 5890–5892. (e) Jung, Y.-G.; Lee, S.-C.; Cho, H.-K.; Nitin B. D.; Song, J.-Y.; Cho, C.-G. Org. Lett. 2013, 15, 132–135. (f) Cho, H.-K.; Lim, H.-Y.; Cho, C.-G. Org. Lett. 2013, 15, 5806–5809. (g) Shin, H.-S.; Jung, Y.-G.; Cho, H.-K.; Park, Y.-G.; Cho, C.G. Org. Lett. 2014, 16, 5718-5720.

### Appendix Chemical Abstracts Nomenclature (Registry Number)

Coumalic acid: 2*H*-Pyran-5-carboxylic acid, 2-oxo-; (**1**) (500-05-0) 3,5-Dibromo-2-pyrone: 2*H*-Pyran-2-one, 3,5-dibromo-; (**2**) (19978-41-7) 5-Bromo-2-pyrone: 2*H*-Pyran-2-one, 5-bromo-; (**3**) (19978-33-7) *N*-Bromosuccinimide (128-08-5) Tetrabutylammonium bromide (1643-19-2)

Org. Synth. 2015, 92, 148-155

154





Hyun-Kyu Cho was born in Seoul, Korea in 1987. He graduated in 2006 with a B.S. degree in chemistry from Hanyang University. He is currently pursuing his doctoral studies under the supervision of Prof. Cheon-Gyu Cho at the same university. His research is focused on the targetoriented total syntheses of bioactive natural products using 3,5-dibromo-2-pyrone.



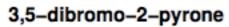
Cheon-Gyu Cho was born in Seoul, Korea in 1962. He graduated in 1984 with a B.S. degree in industrial chemistry from Hanyang University. He obtained his Ph.D. from the Johns Hopkins University in 1993 (Advisor: Prof. G. H. Posner). From 1993-1996 he was a postdoctoral fellow with Prof. P. T. Lansbury at MIT. From 1996-1997 he was an instructor at Harvard Medical School. He began his independent academic career at Hanyang University in 1997. From 2004-2005 he worked with Prof. A. B. Smith at UPenn as a visiting professor. His research interests include the total synthesis of bioactive natural products and the development of new synthetic methods.

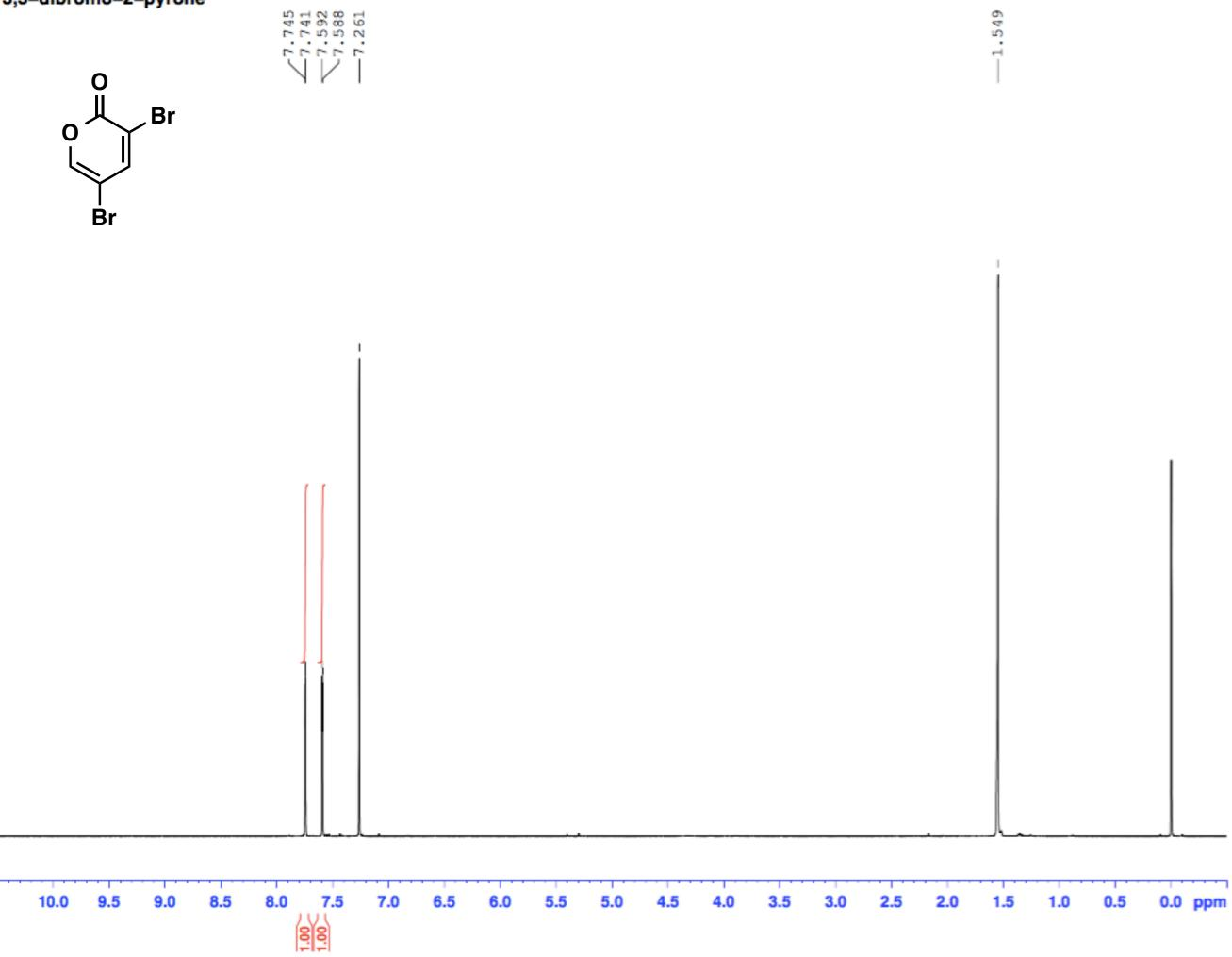


Arata Nishii was born in 1992 in Mie, Japan. He received his B.S. degree from Tokyo Institute of Technology in 2014, and is continuing his graduate studies with Professor Keisuke Suzuki. His study focuses on the synthetic method of natural products.

Org. Synth. 2015, 92, 148-155

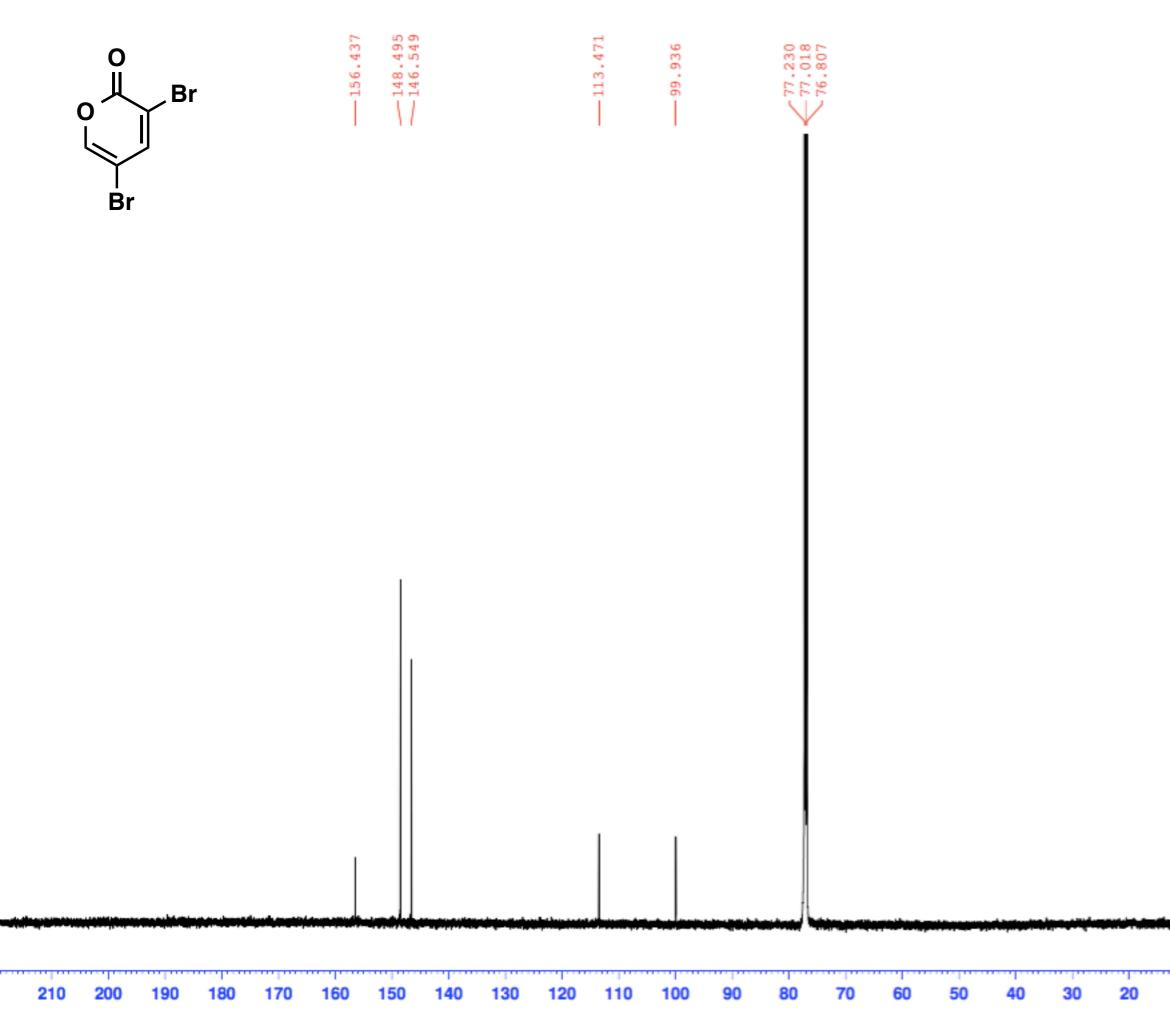
155








Current Da NAME EXPNO PROCNO	ta Parameters AN2-352-1 10 1	
Date_ Time INSTRUM PROBHD 5 PULPROG TD SOLVENT NS DS	sition Paramet 20140802 14.04 spect mm CPPBBO BB zg30 65536 CDC13 16 2	
SWH FIDRES	12019.230 0.183399	
AQ RG	2.7262976 31.94	sec
DW	41.600	
DE TE	10.00 300.0	
D1 TD0	1.00000000	
C	HANNEL fl	
SF01 NUC1	600.1337060 1H	
P1	12.00	
PLW1	23.00000000	W
F2 - Proce SI	ssing paramete 65536	ers
SF	600.1300163	
WDW	EM	
SSB 0 LB	0.30	
GB 0	0.50	nz
PC	1.00	





----0.001

F2 - Acqu	uisition Paramet	ters
Date_	20141202	
Time	16.39	
INSTRUM	spect	
PROBHD	5 mm CPPBBO BB	
PULPROG	zgpg30	
TD	65536	
SOLVENT	CDC13	
NS	512	
DS	4	
SWH	36057.691	Hz
FIDRES	0.550197	Hz
AQ	0.9087659	sec
RG	175.56	
DW	13.867	
DE	18.00	
TE	300.0	K
D1	2.00000000	
D11	0.03000000	sec
TDO	1	
	CHANNEL fl	
SF01	150.9178981	MHz
NUC1	13C	
P1	10.00	
PLW1	70.00000000	W
	CHANNEL f2	
SF02	600.1324005	MHz
NUC2	1H	
CPDPRG[2		
PCPD2	70.00	use
PLW2	26.00000000	
PLW12	0.76407999	
PLW13	0.37439999	W
	cessing paramete	ers
SI	32768	
SF	150.9028090	MHz
WDW	EM	
SSB	0	
LB	1.00	Hz
GB	0	
PC	1.40	

